

Copyright

© School Curriculum and Standards Authority, 2014

This document – apart from any third party copyright material contained in it – may be freely copied, or communicated on an intranet, for non-commercial purposes in educational institutions, provided that the School Curriculum and Standards Authority is acknowledged as the copyright owner, and that the Authority's moral rights are not infringed.

Copying or communication for any other purpose can be done only within the terms of the *Copyright Act 1968* or with prior written permission of the School Curriculum and Standards Authority. Copying or communication of any third party copyright material can be done only within the terms of the *Copyright Act 1968* or with permission of the copyright owners.

Any content in this document that has been derived from the Australian Curriculum may be used under the terms of the <u>Creative</u> <u>Commons Attribution-NonCommercial 3.0 Australia licence</u>

Disclaimer

Any resources such as texts, websites and so on that may be referred to in this document are provided as examples of resources that teachers can use to support their learning programs. Their inclusion does not imply that they are mandatory or that they are the only resources relevant to the course.

Sample assessment task

Applied Information Technology – General Year 11

Task 3 – Unit 1 – Topic test – Hardware concepts

Assessment type: Short answer

Conditions

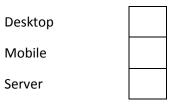
Time for the task: 60 minutes

Task weighting

5% of the school mark for this pair of units

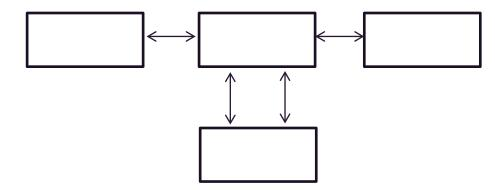
1. Identify the type of computer system from the three listed below which is commonly used in a network to enable the sharing of resources and files. Place a tick in the appropriate cell below.

(1 mark)



2. Label the diagram below, indicating the **four (4)** main components of a computer system.

(4 marks)



1

3. Identify which of the following is **not** a function of the central processing unit. Place a tick in the appropriate cell below.

(1 mark)

Perform calculations such as 30 x 60	
Store data that can be retrieved after the computer has been switched off	
Perform logical tests such as determining if 4 is less than 9	
Describe the purpose of the following types of computer memory.	(4 marks)
Primary memory:	
Secondary memory:	

5. Peripheral devices that are normally attached to a computer system are called input devices or output devices. Identify which of the sentences below best describes an input device. Place a tick in the appropriate cell below.

(1 mark)

Devices that capture images and transfer these images to a computer.

Devices that provide the result of processing any information that a computer creates.

4.

6. The following table provides a list of peripheral devices. Identify each as either an input device or output device. Place a tick in the appropriate cell for each device.

(6 marks)

(2 marks)

Type of peripheral device	Input	Output
speakers		
printer		
microphone		
camera		
monitor		
scanner		

7. State **two (2)** reasons why a computer system would require the use of an input device.

	Re	ason 1:	
	Re	ason 2:	
8.	a)	List two (2) peripheral devices required to conduct an internet based vide	eoconference.
			(2 marks)
	De	vice 1:	
	De	vice 2:	
	b)	List two (2) peripheral devices required to record a song and then to edit	that song.
			(2 marks)
	De	vice 1:	
	De	vice 2:	
	c)	Name one (1) peripheral device that can be used for multiple tasks.	(1 mark)
	De	vice:	

- 9. A friend has a computer system at home that is 8 years old. In recent times, different parts of the computer system have not operated properly.
 - a) After starting the computer, the monitor did not work correctly. Provide **three (3)** troubleshooting strategies you would recommend to solve this problem.

(3 marks)

	Troubleshooting strategy 1:
	Troubleshooting strategy 2:
	Troubleshooting strategy 3:
b)	Another time, the computer would not start. Provide three (3) troubleshooting strategies you would recommend to solve this problem. (3 marks)
	Troubleshooting strategy 1:
	Troubleshooting strategy 2:
	Troubleshooting strategy 3:
c)	Another time, an email could not be printed. Provide three (3) troubleshooting strategies you would recommend to solve this problem. (3 marks)
	Troubleshooting strategy 1:
	Troubleshooting strategy 2:
	Troubleshooting strategy 3:

Three weeks later, similar problems begin to occur again with each of the devices. Provide two (2) strategies you would recommend to solve the continuing problems.

(2 marks)

Strategy 1:	 	 	
Strategy 2:	 	 	

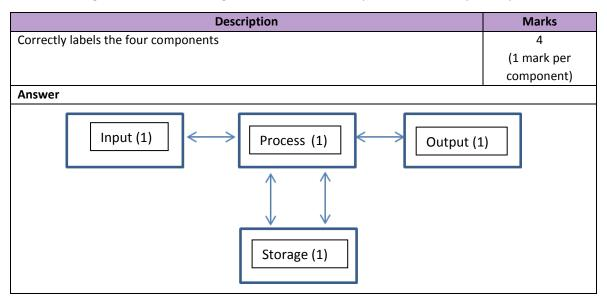
Total = 35 marks

Marking key for sample assessment task 3 – Unit 1

1. Identify the type of computer system from the three listed below which is commonly used in a network to enable the sharing of resources and files. Place a tick in the appropriate cell below.

Description	Marks
Correctly identifies the type of computer system	1
Answer	
Server	

2. Label the diagram below, indicating the four (4) main components of a computer system.



- 3. Identify which of the following is **not** a function of the central processing unit.
 - Perform calculations such as 30 x 60
 - Store data that can be retrieved after the computer has been switched off
 - Perform logical tests such as determining if 4 is less than 9

Description	Marks
Correctly identifies the statement that is not the function of the central processing	1
unit	
Answer	
Store data that can be retrieved after the computer has been switched off	

- 4. Describe the purpose of the following types of computer memory:
 - primary memory
 - secondary memory.

Description		Marks	
Primary memory			
Provides a suitable description of primary memory		2	
Provides a limited description of primary memory		1	
	Subtotal		/2
Secondary memory	·		
Provides a suitable description of secondary memory		2	
Provides a limited description of secondary memory		1	
	Subtotal		/2
	Total		/4
Answers could include, but are not limited to:			,

Primary memory

The purpose of primary memory is to store data while the computer is processing it. Once the computer is turned off the computer loses the data stored in primary memory. It is volatile memory and data access is very fast. Answers may include one or more of the following examples: Read Only Memory (ROM), Random Access Memory (RAM) and Programmable Read Only Memory (PROM).

Secondary memory

The purpose of secondary storage is to store processed data long-term. After the computer is turned off the data can be retrieved from secondary memory and reused. It is non-volatile memory. Answers may include one or more of the following examples: hard disk drive, tape drive and DVD Drive.

- 5. Peripheral devices that are normally attached to a computer system are called input devices or output devices. Identify which of the sentences below describes an input device.
 - Devices that capture images and transfer these images to a computer.
 - Devices that provide the result of processing any information that a computer creates.

Description	Marks
Correctly identifies the type of peripheral device	1
Answer	
Devices that capture images and transfers these images to a computer.	

6. The following table provides a list of devices. Identify each as either an input device or output device.

	Description	Marks
Correctly identifies	the type of peripheral device	1–6
		(1 mark each)
Answer		
speakers	Output	
printer	Output	
microphone	Input	
camera	Input	
monitor	Output	
scanner	Input	

7. State **two (2)** reasons why a computer system would require the use of an input device.

Description	Marks
Provides suitable reasons for the use of an input device	1–2
	(1 mark per reason)
Answer could include, but is not limited to:	
enable human-computer interaction	
 convert human inputted instructions into digital instructions 	
 provide control instructions to a processor 	
• allow specific inputted data to be converted into instructions to processe	ed for a particular purpose

8. a) List **two (2)** peripheral devices required to conduct an internet based videoconference.

Description	Marks	
Correctly lists peripheral devices required to conduct an internet based	1–2	
videoconference	(1 mark per device)	
Answer could include, but is not limited to:		
headphones		
speakers		
video camera		
web camera		
multi-function device (smart phone tablet)		

b) List **two (2)** peripheral devices required to record a song and then to edit that song.

Description	Marks		
Correctly lists peripheral devices required to record and edit a song	1–2		
	(1 mark per device)		
Answer could include, but is not limited to:			
headphones			
speakers			
microphone			
midi interface (with musical instrument)			

c) Name **one (1)** peripheral device that can be used for multiple tasks.

Description	Marks		
Correctly lists a peripheral device that can be used for multiple tasks	1		
Answer could include, but is not limited to:			
A combined printer/scanner			

9. a) After starting the computer, the monitor did not work correctly. Provide **three (3)** troubleshooting strategies you would recommend to solve this problem.

Description	Marks		
Correctly provides troubleshooting strategies suitable to resolve the described	1–3		
fault	(1 mark per strategy)		
Answer could include, but is not limited to:			
Check that the:			
power button on the monitor is switched on			
cable is connected to the power point and turned on			
brightness control of the monitor			

b) Another time, the computer would not start. Provide **three (3)** troubleshooting strategies you would recommend to solve this problem.

Description	Marks		
Correctly provides troubleshooting strategies suitable to resolve the described	1–3		
fault	(1 mark per strategy)		
Answer could include, but is not limited to:			
Check that the:			
• cable from the computer to the power point has not fallen out from the wall			
• power point that the computer box is connected to is switched on			
power button on the computer box is pressed in properly			

c) Another time, an email could not be printed. Provide **three (3)** troubleshooting strategies you would recommend to solve this problem.

Description	Marks		
Correctly provides troubleshooting strategies suitable to resolve the described	1–3		
fault	(1 mark per strategy)		
Answer could include, but is not limited to:			
Check that the:			
printer power light is on			
printer is free from any paper jams			
printer cable is connected to the computer			

Three weeks later, similar problems begin to occur again with each of the devices. Provide two (2) strategies you would recommend to solve the continuing problems.

Description	Marks	
Correctly provides troubleshooting strategies suitable to resolve the continuing	1–2	
problems	(1 mark per strategy)	
Answer could include, but is not limited to:		
upgrade out-dated or faulty computer components		
buy a new computer		

Sample assessment task

Applied Information Technology – General Year 11

Task 8 - Unit 2 - Extended answer - Network concepts

Assessment type: Extended answer

Conditions

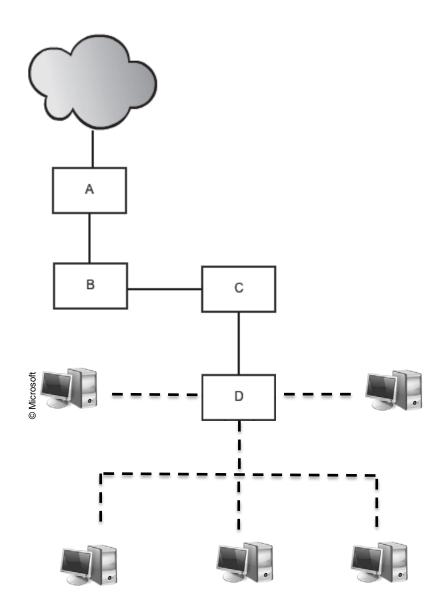
Time allowed for completion of the task: one class period

Task weighting

5% of the school mark for this pair of units

Scenario

A friend has installed a personal wireless network at home. The following diagram shows the layout.



1. Match the items labelled A, B, C and D on the network diagram above with the network devices in the table below. Write A, B, C or D into the appropriate cell. (4 marks)

Device	
modem	
access point	
firewall	
router	

2. State the function of each of the following network devices.

(4 marks)

Device	Function
modem	
router	
firewall	
access point	

3. The diagram includes the following symbol.



What does this symbol represent?

(1 mark)

b) Describe **one (1)** advantage of using this type of software on each computer. (2 marks)

5. Your friend watches a lot of online movies. Describe the impact of this on the other internet users on the personal wireless network. (3 marks)

6. Your friend's ISP account allows all the users on the network to download a total of 5 Gb combined of data every month.

What do the letters ISP represent?	(3 marks)
l:	
S:	
P:	

b) List **two (2)** causes why an allocation of 5 Gb of data download each month may not be enough in this situation. (2 marks)

Cause 1:			
Cause 2:			

a)

- Your friend's internet bill has been very high in recent months and he is considering changing his ISP. Describe two (2) considerations when considering changing to another ISP.
 (4 marks)
- Your friend would like all users on the personal wireless network to access shared data storage on a shared computer. Provide **one (1)** hardware specification that would need to be considered when upgrading the shared computer. (1 mark)

Total = 28 marks

Marking key for sample assessment task 8 – Unit 2

- 1. Match the items labelled A, B, C and D on the network diagram above with the following network devices:
 - modem
 - router
 - firewall
 - access point.

Description	Marks	
Correctly identifies the labelled parts of the personal wireless network	1–4	
Correctly identifies the labelled parts of the personal wireless network	(1 mark each)	
Answer		
modem	А	
router	В	
firewall	С	
access point	D	

2. State the function of each of the following network devices.

Correctly states the function of each device in the personal wireless network.	1–4
correctly states the function of each device in the personal wireless network.	
	(1 mark each)
Answer could include, but is not limited to:	
Modem: Modulator-demodulator converts digital signals to analog signals, enables th	e connection of a
computer to the internet.	
Router: Directs (or routes) data coming from the internet to the correct computer on the local network	
by reading the address information on the incoming data and forwarding it to the computer on the	
network with that address.	
Firewall: Controls the data coming into and out of a computer network and the intern	et by checking
where the data is coming from and only allows data from trusted internet sites to ent	er the network.
Access point: Allows wireless devices on the network to connect to a wired network v	ia a wireless
signal that each wireless device is omitting.	

3. The diagram includes the following symbol.

What does this symbol represent?

Description	Marks
Correctly identifies the network symbol	1
Answer	
Internet or internet Service provider	

14

4. a) State the name of the software that would need to be installed on each computer so that each can be protected from a virus.

Description	Marks
Correctly provides the name of the virus software	1
Answer	
Anti-virus software	

b) Describe **one (1)** advantage of using this type of software on each computer.

Description	Marks
Provides an appropriate description of the advantage of using antivirus software	2
Provides a limited description of the advantage of using antivirus software	1
Answer could include, but is not limited to:	
Anti-virus software protects a computer from viruses. A virus can infect the computer files, damage the	
computer system, program(s) or personal files on the computer or access personal c	lata.

5. Your friend watches a lot of online movies. Describe the impact of this on the other internet users on the personal wireless network.

Description	Marks
Provides a detailed description the impact of the high quota usage	3
Provides a description of the impact of the high quota usage	2
Describes a limited description of the high quota usage	1
Answer could include, but is not limited to:	
The impact of high quota usage of an internet account would include a degradation of the internet speeds of other users on the personal wireless network. Watching online movies can use a lot of monthly download quota and, once used up, it could slow down the speed of the internet connection to the internet or cost more money if their account goes over the monthly quota.	

- 6. Your friend's ISP account allows all the users on the network to download a total of 5 Gb combined of data every month.
 - a) What do the letters ISP represent?

Description	Marks
Correctly provides the words that the letters represent	1–3
Correctly provides the words that the letters represent	(1 mark each)
Answer	
I – internet	
S – service	
P – provider	

b) List **two (2)** causes why an allocation of 5 Gb of data download each month may not be enough in this situation.

Description	Marks
Lists an appropriate cause for why the allocation of 5 GB may not be enough	1–2
	(1 mark each)
Answer could include, but is not limited to:	
The high bandwidth demands include listening to streamed music, watching online videos/movies, web	
conferences with friends and family.	

7. Your friend's internet bill has been very high in recent months and he is considering changing his ISP. Describe **two (2)** considerations when considering changing to another ISP.

Description	Marks
Provides a detailed description of considerations for changing to another ISP	3–4
Provides limited description of a consideration for changing to another ISP	1–2
Answer could include, but is not limited to:	•
availability of help desk, support and technical services	
ability to shape account	
 access to account benefits – Freezone or No cost access areas 	
differential time billing practices	

8. Your friend would like all users on the personal wireless network to access shared data storage on a shared computer. Provide **one (1)** hardware specification that would need to be considered when upgrading the shared computer.

Description	Marks
Correctly provides a suitable hardware specification for a shared computer	1
Answer could include, but is not limited to:	·
• it needs to have a large hard disk – 2 Tb would be recommended	
a second water and the back a second state the second second second second state the second	

- wired network link to increase data transfer speed on the network to the shared computer
- 9. List three (3) wireless devices that could be added to this personal network.

Description	Marks
Correctly lists wireless devices that could be added to the personal wireless	1–3
network	(1 mark per device)
Answer could include, but is not limited to:	
headphones	
speakers	
video camera	
web camera	
network-attached storage (NAS)	
multi-function device (smart phone or tablet)	

Sample assessment task

Applied Information Technology – General Year 11

Task 5 – Unit 11 – Flyer/handout and budget spreadsheet

Assessment type: Project

Conditions

Period allowed for completion of the task: three weeks

Task weighting

25% of the school mark for this pair of units

You are a member of a local soccer team. The manager of the team wants to organise an end of season event for the players and their friends at a local hall. The event will include a sausage sizzle with music provided by a DJ. Players will promote the event and sell tickets.

The manager has heard that you have IT skills and has asked you to design and create the following:

- an A5 sized flyer/handout advertising the event
- a budget spreadsheet which is appropriately formatted and enables the:
 - calculation of the total cost of conducting the event
 - calculation of the cost per ticket if 100 tickets are sold
 - calculation of how much profit you would make if tickets cost \$20 each
 - creation of a chart indicating the proportion of each of the costs for the event with 100 tickets sold

Note: Base the spreadsheet on the following costs:

- Food \$4.00 per person
- Drinks \$1.50 per person
- DJ \$500
- Hall hire \$300
- Printing \$100
- Decorations \$200

Journal

During the three weeks that you are completing this task, you are required to keep a journal in which you record the planning and creation of the two digital products (flyer/handout and budget spreadsheet). (8 marks)

After you have completed your flyer/handout, show your flyer/handout to a class member and obtain feedback. Based upon the feedback, outline in your journal what changes you would make to your flyer/handout and the benefits of the proposed changes.

(2 marks) Subtotal = 10 marks

Part A: Flyer/handout

Before creating the flyer/handout, you are required to develop a plan for this digital product. This plan must include:

plan mast melade.	
the purpose	(2 marks)
the target audience	(2 marks)
the proposed content	(2 marks)
 a sketch and/or draft of the digital product providing a layout of the spreads an indication of the appropriate use: the elements of design and principles of design typographic tools (typeface, size, alignment, format) composition rules (rule of thirds, grid and alignment) drawing object tools 	•
 graphics 	(6 marks)
 Use your plan to create the flyer/handout, ensure your digital product: provides an appropriate solution to project brief demonstrates an appropriate use of: the elements of design and principles of design typographic tools (typeface, size, alignment, format) composition rules (grid and alignment) drawing object tools 	(3 marks) (3 marks) (8 marks) (4 marks) (2 marks)
 graphics 	(3 marks)
	ubtotal = 35 marks
Part B: Budget spreadsheet	
Before creating the budget spreadsheet, you are required to develop a plan for this This plan must include:	s digital product.

This plan must include:	0
the purpose	(2 marks)
the target audience	(2 marks)
the proposed content	(2 marks)
 a sketch and/or draft of the digital product providing a layout of the spreadshed an indication of the appropriate use: typographic tools (typeface, size, alignment, spacing, cell formatting) composition rules (grid and alignment) graphics formulae and/or functions 	et that includes
 charting tools 	(5 marks)
-	ototal = 11 marks
Use the plan to create the budget spreadsheet, ensure your digital product:	
 provides an appropriate solution to project brief demonstrates an appropriate use of: 	(3 marks)
 typographic tools (typeface, size, alignment, spacing, cell formatting) 	(10 marks)
 composition rules (grid and alignment) 	(2 marks)
 graphics 	(2 marks)
 formulae and/or functions 	(4 marks)
 charting tools 	(3 marks)
Su	btotal: 24 marks

Total = 80 marks

Marking key for sample assessment task 5 – Unit 1

Description	Marks
Journal	
Provides information on the planning, design, feedback received, and changes made to the development of the digital products that are:	
 regular with detailed descriptions of all elements 	7–8
 regular with reasonable detail on some elements 	5–6
incomplete	3–4
irregular and/or with limited detail	1–2
Subtotal	/8
Outlines proposed changes to the flyer/handout from feedback and the benefits of these changes to the initial design	1–2
Subtotal	/2
Journal total	/10

Part A: The flyer/handout		
Plan of the flyer/handout		
Purpose		
Provides an appropriate description of the purpose of the digital product	2	
Provides a limited description of the purpose of the digital product	1	
Subtotal		/2
Target audience		
Provides an appropriate explanation of target audience	2	
Provides a limited explanation of target audience	1	
Subtotal		/2
Content		
Provides an appropriate statement of content to be included in the digital product	2	
Provides a limited statement of content be included in the digital product	1	
Subtotal		/2
Sketch and/or draft plan		
Indicates the appropriate use of:		
the elements of design and principles of design	2	
typographic tools	1	
composition rules	1	
drawing object tools	1	
• graphics	1	
Subtotal		/6
Planning total		/12
Creation of the flyer/handout		
Is complete and includes all requirements identified in the project brief	3	
Is complete and includes most of the requirements identified in the project brief	2	
Is incomplete and includes some of the requirements identified in the project brief	1	
Subtotal		/3
Elements of design and principles of design		
Demonstrates effective use of design principles and the use of the necessary elements of design to create them	1–3	
Subtotal		/3

Demonstrates appropriate use of the following typographic tools:			
typeface		1–2	
• size		1–2	
alignment		1–2	
spacing		1–2	
	Subtotal		/8
Demonstrates appropriate use of the following composition rules:			
rule of thirds		1–2	
grid and alignment		1–2	
	Subtotal		/4
Demonstrates appropriate use of drawing object tools		1–2	
	Subtotal		/2
Demonstrates an appropriate use of graphics		1–3	
	Subtotal		/3
	Creating total		/23
	Total for Part A		/35

Part B: The budget spreadsheet		
Plan of the budget spreadsheet		
Purpose		
Provides an appropriate description of the purpose of the digital product	2	
Provides a limited description of the purpose of the digital product	1	
Subtotal		/2
Target audience		
Provides an appropriate explanation of target audience	2	
Provides a limited explanation of target audience	1	
Subtotal		/2
Content		
Provides an appropriate statement of content to be included in the digital product	2	
Provides a limited statement of content to be included in the digital product	1	
Subtotal		/2
Sketch and/or draft plan		
Indicates the appropriate use of:		
typographic tools	1	
composition rules	1	
• graphics	1	
formulae and/or functions	1 1	
charting tools	T	/=
Subtotal		/5 /11
Planning total		/11
Creation of the budget spreadsheet Is complete and includes all requirements identified in the project brief	3	
Is complete and includes most of requirements identified in the project brief	2	
Is incomplete and includes most of requirements identified in the project brief	1	
Subtotal	1	/3
Demonstrates appropriate use of the following typographic tools:		/3
 cell formatting (text and number) 	1–2	
 typeface 	1–2	
• size	1–2	
alignment	1–2	
• spacing	1–2	
Subtotal		/10
Demonstrates appropriate use of the following composition rule:		
grid and alignment	1–2	
Subtotal		/2
Demonstrates appropriate use of graphics	1–2	
Subtotal		/2
Demonstrates appropriate use of formulae and/or functions to calculate:		
 total cost of conducting the event 	1	
 cost per ticket if 100 tickets are sold 	1–2	
 profit you would make if tickets cost \$20 each 	1	
Provides a chart that accurately represents the proportion of each of the costs for the	1–3	
event with 100 tickets sold	C-T	
Subtotal		/7
Creating total		/24
Total for Part B		/35

Total for Journal	/10
Total for Part A	/35
Total for Part B	/35
Task Total	/80