

# Drama ATAR course Practical (performance) examination requirements 2018

© School Curriculum and Standards Authority, 2017
This document—apart from any third party copyright material contained in it—may be freely copied, or communicated on an intranet, for non-commercial purposes in the educational institutions, provided that the School Curriculum and Standards Authority is acknowledged as the copyright owner, and that the Authority's moral rights are not infringed.  Copying or communication for any other purpose can be done only within the terms of the <i>Copyright Act 1968</i> or with prior written permission of the School Curriculum and Standards Authority. Copying or communication of any third party copyright material can be done only within the terms of the <i>Copyright Act 1968</i> or with permission of the copyright owners.  Any content in this document that has been derived from the Australian Curriculum may be used under the terms of the Creative Commons Attribution-Non Commercial 4.0 International (CC BY) licence.
2017/16168

### Drama ATAR course Practical (performance) examination

This document contains general advice to teachers, candidates and parents on the Drama ATAR course Practical (performance) examination.

Students who are enrolled in a Year 12 ATAR course pair of units are required to sit both the practical and written ATAR course examination. There are no exemptions and if candidates fail to sit and do not have an approved sickness/misadventure claim then the grades for the course units will not contribute to any of the WACE requirements.

The practical (performance) examination for Drama will be held during the period from **Saturday**, **22 September** to **Sunday**, **30 September 2018** (Saturday, Sunday and the public holiday included) at metropolitan locations and, if required, major country locations. Candidates must be available to complete their practical (performance) examination during this time. A *Personalised practical examination timetable* (Appendix 1) for each candidate will be made available from **Thursday**, **6 September 2018** for schools/providers to download via SIRS and for students to download via the School Curriculum and Standards Authority (the Authority) student portal. Country candidates must take their practical (performance) examination at the Authority's designated examination centre.

For Drama, the ATAR course examination weightings are:

Written examination 50%Practical (performance) examination 50%

### 1. Reporting achievement

Teachers are responsible for ensuring the practical (performance) examination requirements are met and making sure candidates are adequately prepared. Teachers must ensure they are using the current syllabus. Any further advice on matters related to the syllabus or assessment will be published in 11to12 Circular which is available on the Authority website at <a href="http://www.scsa.wa.edu.au/publications/circular-ecircular">http://www.scsa.wa.edu.au/publications/circular-ecircular</a>.

Teachers should also refer to the ATAR course examination information published in Section 6 of the *WACE Manual 2018*, which is available on the Authority website at <a href="http://www.scsa.wa.edu.au/publications/wace-manual">http://www.scsa.wa.edu.au/publications/wace-manual</a>.

For all ATAR courses with a practical examination, for the pair of units, schools are required to submit to the Authority a:

- course mark out of 100 (weighted for each component)
- mark out of 100 for the written component
- mark out of 100 for the practical component
- grade for the completed pair of units.

### 2. Candidates with an injury, illness or disability

Candidates who have a permanent disability that could prevent them demonstrating their knowledge, understanding or skills in a standard practical examination may apply to be assessed under special examination arrangements. Candidates with a long-term injury or illness which existed prior to the beginning of Term 3 are to apply for special arrangements to be examined in an alternative format if the injury or illness will affect their participation in the standard practical examination. Application is made on the form available at all schools and must be received at the Authority by **Friday**, **27 July 2018**. These candidates will not be granted sickness/misadventure approval. Additional application forms may be obtained on request or from the Authority website at <a href="http://www.scsa.wa.edu.au/forms/forms">http://www.scsa.wa.edu.au/forms/forms</a>.

### 3. Provisions for sickness/misadventure

Consideration may be given to candidates (except non-school candidates) who believe their performance in a practical examination may have been affected by an unexpected sickness, or unforeseen event beyond their control, close to or during the examination. Such candidates may apply for sickness/misadventure consideration. Application is made by the candidate by the prescribed date using the form available in schools or from the Authority website at <a href="http://www.scsa.wa.edu.au/forms/forms">http://www.scsa.wa.edu.au/forms/forms</a>.

A candidate with an injury or illness existing at the start of Term 3 is not entitled to apply for sickness/misadventure consideration on the basis of the existing injury or illness.

### 4. Principles of external assessment

The marking process preserves the anonymity of the candidate and the candidate's school. This requires that candidates and their work are identified only by their WA student number.

The authenticity of the candidate's work must be guaranteed. It is essential that:

- the Original solo performance is original work developed by the student
- the main development of all work takes place in school time
- work completed away from school is regularly monitored by the teacher
- each candidate completes and signs a *Declaration of authenticity* (Appendix 2), a legal document witnessed by the supervising teacher and the school Principal to endorse the originality/authenticity of the Original solo performance
- the *Declaration of authenticity* must be kept separate from the copies of scripts that the candidate is required to bring to the examination room
- a copy of the signed *Declaration of authenticity* is kept by the teacher on record at the school
- the work is not submitted by the candidate for external assessment in any other ATAR course or program.

Teachers should monitor the student's work from the beginning to ensure that there is no plagiarism in the work that is to be submitted for marking. If the teacher has been unsuccessful in working with the student to avoid plagiarism then the teacher should sign the *Declaration of authenticity* and attach a note to this effect to the declaration at submission time.

Non-school candidates are to complete the *Declaration of authenticity* in the presence of an authorised witness. The following internet link provides a list of authorised witnesses: <a href="http://www.courts.dotag.wa.gov.au/W/witnessing\_documents.aspx">http://www.courts.dotag.wa.gov.au/W/witnessing\_documents.aspx</a>.

### 5. Markers apply a consistent standard to assess the candidate's work

This requires:

- a marking key for the practical (performance) examination
- attendance at a marker training meeting prior to the commencement of marking
- trial marking of work to ensure a common understanding of the marking key
- the examination being marked independently by at least two markers and then reconciled.

### 6. Criteria for marking

The Drama ATAR course Practical (performance) examination marks will be awarded in relation to the following criteria:

### Marking criteria for Drama Practical (performance) examination

### Part 1 - Original solo performance

- Voice techniques
- Movement techniques
- Role/Characterisation
- Dramatic journey
- Elements of drama and drama forms and styles
- Drama conventions
- Design and technologies
- Script conventions

### Part 2 - Scripted monologue

- Voice techniques
- Movement techniques
- Role/Characterisation
- Elements of drama and drama forms and styles
- Drama conventions
- Design and technologies

### Part 3 – Spontaneous improvisation

- Voice techniques
- Movement techniques
- Role/Characterisation
- Elements and conventions of drama
- Given idea

### Part 4 - Interview

- Responses to interview prompts
- Use of drama terminology and language

### 7. Examination procedure

On the day of the practical (performance) examination the candidate is required to report to a supervisor at the examination venue at the scheduled reporting time. This reporting time is 30 minutes before the scheduled examination time. Candidates who arrive 25 minutes after the scheduled reporting time will not be admitted to the practical (performance) examination and the examination cannot be rescheduled.

The scheduled examination time for candidates is the time at which the markers will invite the candidate into the examination room, see *Personalised practical examination timetable*.

At the scheduled reporting time, the candidate reports to the registration desk with their *Personalised* practical examination timetable. Prior to the scheduled examination time, a supervisor takes the candidate to a warm-up area. The candidate's warm-up and focus activities at the examination centre must not interfere with the preparation or examination of others.

Candidates will be escorted by the supervisor to the examination room where they will sit outside until invited in by one of the markers.

Candidates must ensure that nothing they wear or carry (scripts, costumes and other properties) can identify either them, their school, club or achievements. If this does occur, candidates will be referred to the Breach of Examination Rules committee.

The candidate is to leave the examination area once they have completed their examination, and must not have contact with candidates waiting to be examined, or teachers, or other parties who are seeking feedback from the examination until all the examinations have concluded. Failure to do so may result in a breach of examination rules.

The candidate must bring the following items to the practical (performance) examination:

- Personalised practical examination timetable
- a signed Declaration of authenticity
- two copies of the Original solo performance script with completed *Script cover page Original solo performance* (Appendix 3) attached to the front of each copy
- two copies of the Scripted monologue with completed Script cover page Scripted monologue
   (Appendix 4) attached to the front of each copy and a copy of the original section/scene from
   which the Scripted monologue was taken.

### 8. Script layout

### Original solo performance

Candidates must select a script layout from *Accepted script layout conventions for the Original solo performance* (Appendix 5) for their Original solo performance. The Original solo performance script must be presented in 11 point Arial font, be printed single-sided on A4 paper and have the completed *Script cover page — Original solo performance* attached to the front. Scripts will not be returned to candidates.

### Scripted monologue

Candidates should select a scripted monologue that is of sufficient complexity and has clear character challenges that allow them to perform at an appropriate Drama ATAR course standard.

The selected scripted monologue should enable candidates to establish a sense of place and time and to develop dramatic action. Characters should show a dramatic journey. Candidates should be able to build their performance, drawing on understanding of character and action from the rest of the play. Stand-alone monologues (for example, monologues written as one-off acting exercises) limit candidates. Candidates must choose monologues that enable them to explore text, sub-text and context.

The scripted monologue performed by a candidate must be from a published play text (play by a recognised playwright whose works have been produced by one or more professional theatre companies). Film and television scripts can be counted as a published play text but the sense of theatrical convention expected in a scripted monologue should be apparent in the excerpt chosen. Poetry, novels, short stories and documentary sources are not to be used for the scripted monologue performance.

The scripted monologue can be edited from an original published play text. In this case the two copies the candidate brings to the examination should consist of a copy of the original context of the monologue together with the edited monologue that will be performed by the candidate.

The publication details of the published play text that contains the scripted monologue must be recorded on the *Script cover page – Scripted monologue*. The required publication details are:

- (print source) title of book; author/editor; publisher and date of publication, or
- (online source) full url; website; date accessed.

### 9. Attire

The candidate will be attired in plain 'theatre blacks' and/or costume and should wear footwear appropriate for their role/s and/or character/s in the examination.

### 10. Equipment

The following items will be provided in the examination room for candidate use, if required:

- power supply for set-up of sound equipment
- · one school desk and two chairs
- a warm-up space.

The candidate can bring scenery, props and costumes to the examination, limited to what they alone can carry and set up in 60 seconds. The candidate can use an audio recording to support their Original solo performance and/or their Scripted monologue.

Candidates must provide (if required) their own sound equipment including CD player, MP3 player or laptop for Part 1 and/or Part 2 of the examination, as well as speakers. A mobile phone can also be used as a playing device but it must be in 'flight mode'. The candidate can have a technical assistant to operate sound for this performance. Only the technical assistant can assist the candidate with any technical issues.

### 11. Technical assistance

Candidates can have a technical assistant to operate the sound equipment for the Original solo performance and/or the Scripted monologue. The drama teacher of a candidate or a person who is a practical examination marker in 2018 **cannot** act as a technical assistant.

The technical assistant:

- must ensure that nothing they wear can identify either them, their school, club or achievements. If this does occur, the candidate will be referred to the Breach of Examination Rules committee
- can only communicate with the candidate when conducting a sound check during set-up time (they cannot prompt, applaud, cheer or comment during the performance)
- can carry and set up the sound equipment only (that is, they may not carry in any props or costume)
- must leave immediately after the completion of the Original solo performance or the Scripted monologue and take the sound equipment with them.

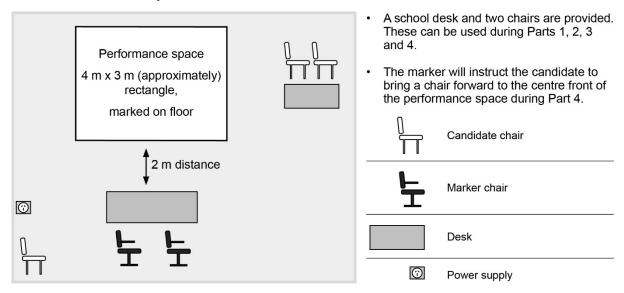
### 12. Layout of the examination room and safe practice

All examination rooms will be set up in a consistent manner in terms of lighting, access to power supply for sound equipment and the placement of the markers as shown in the diagram below. Candidates are required to work within the marked performance area.

It is the candidate's responsibility to ensure that their performance is safe and that the examination space is left clean and clear for the next candidate.

- Candidates must not involve the markers in any confrontational or intimidating practice during the examination.
- Candidates must not use any items made of glass.
- Candidates must not use unsafe props and practice (for example, no naked flames, breaking/broken glass, guns and knives or other weapons, including replica weapons).
- Nothing is to be used in the performance that can be spilled on the stage area. This includes liquids such as water and juice, food, sand, glitter and the spraying of substances (for example, aerosol cans).
- Candidates are asked to carefully consider the props they use. Where there are reasonable
  grounds for the markers to feel that these safety guidelines have been breached, they will instruct
  the candidate to stop the performance, and the breach will be reported to the Chief marker. The
  candidate can be removed from the marking process at the discretion of the Chief marker. If
  candidates are unsure about the suitability of props, they must check with the markers on entering
  the examination room.

### **Examination room layout**



Note: Candidates are required to work within the marked performance area.

### 13. Structure of the Drama ATAR course Practical (performance) examination

Examination	Time		
Part 1 – Original solo performance 40% of the total examination	Preparation: 60 seconds Performance duration: 4–6 minutes 15 seconds		
Part 2 – Scripted monologue 30% of the total examination	Preparation: 60 seconds Performance duration: 2–3 minutes 15 seconds		
Part 3 – Spontaneous improvisation 20% of the total examination	Preparation: 60 seconds Performance duration: 1–2 minutes 15 seconds		
Part 4 – Interview 10% of the total examination	Duration: 2–3 minutes 30 seconds		

The candidate is allowed up to 60 seconds from entering the room to the commencement of their Original solo performance. The markers will inform the candidate of the time limit as they enter the room. They will also ask them about their props and ask if they have any liquids, glass or anything dangerous to declare. Candidates may test their voice and sound equipment during this time in order to determine appropriate projection and the acoustics of the room.

 Part 1: Original solo performance: the performance will be stopped if it is still in progress after 6 minutes 15 seconds.

**Transition between Parts 1 and 2:** the candidate is allowed up to 60 seconds to set-up any props or set, or make any necessary costume changes for Part 2.

Part 2: Scripted monologue: the performance will be stopped if it is still in progress after 3 minutes 15 seconds.

**Transition between Parts 2 and 3:** the markers will provide a suggestion for an improvisation based on an aspect of the Original solo performance or the Scripted monologue. The candidate is allowed up to 60 seconds to collect their thoughts and set the stage in readiness for their improvisation.

• Part 3: Spontaneous improvisation: the performance will be stopped if the improvisation is still in progress after 2 minutes 15 seconds.

**Transition between Parts 3 and 4:** the candidate will then be invited to bring a chair to the line at the front of the performance square, and sit in preparation for their interview.

Part 4: Interview: the candidate will be asked three questions.

### 14. Consequences of not meeting examination requirements

Candidate action	Consequence
Before the	examination
arrival 15 minutes after the scheduled reporting time	<ul><li>cannot sit the examination</li><li>sickness/misadventure may apply</li></ul>
failure to submit a completed Declaration of authenticity	could be referred to the Breach of Examination Rules committee
During the	examination
unsafe behaviour during examination	examination will be stopped
suspected plagiarism in Original solo performance	referred to the Breach of Examination Rules committee
Original solo performance is longer than     minutes 15 seconds	candidate will be asked to stop
<ul> <li>has a mobile phone in the examination that is not in 'flight mode'</li> </ul>	referred to the Breach of Examination Rules committee
<ul> <li>Scripted monologue is longer than</li> <li>3 minutes 15 seconds</li> </ul>	candidate will be asked to stop
Scripted monologue used is not from a complete published play text	referred to the Chief marker
<ul> <li>Spontaneous improvisation is longer than</li> <li>2 minutes 15 seconds</li> </ul>	candidate will be asked to stop
whole performance – candidate takes too long during transitions	marker will start the timer and normal time constraints and consequences will apply

### 15. Breach of examination rules

An alleged breach of examination rules is referred to the Breach of Examination Rules committee. Further information related to breach of examination (malpractice) can be found at <a href="http://www.scsa.wa.edu.au/publications/year-12-information">http://www.scsa.wa.edu.au/publications/year-12-information</a>.

A breach of one of these rules can result in cancellation of a part or all of the practical raw examination mark.

# 16. Key dates

27 July 2018	<ul> <li>Last date for completed application forms for alternative format ATAR course practical examinations</li> <li>Last date for withdrawal from ATAR courses with a practical examination component</li> </ul>
6 September 2018	<ul> <li>Personalised examination timetables can be downloaded by schools/providers from SIRS</li> <li>Students can access their personalised examination timetables via the Authority's student portal</li> </ul>
22 September to 30 September 2018	Drama ATAR course Practical (performance) examination

## Appendix 1: Personalised practical examination timetable





### 2018 ATAR Course examinations

### Personalised practical examination timetable

Practical (performance) examination in Drama

WA student number:		2 4 4 4 4 4 4 4
Candidate:	Sample Candidate	
School name:	Sample School	School code: xxxx
Examination details		
Course:	Drama	
Date:	Tuesday, 25 September 2018	
Reporting time:	8:25AM	
Examination time:	8:45AM	
Venue:	Sample Venue	
Reporting Location:	Reception	
	Refer to the map on the back	
	These examination details are final and no ch	nanges can be made.
submit a completed Dexamination rules.  Candidates are not be breaking/ broken glass that can be spilled on of substances (for examination candidates must not does occur, candidates.  Candidates are required when registering at the Candidates must leave contact with candidate examination. Failure to Candidates must not	wear or carry anything that identifies either them, the swill be referred to the Breach of Examination Rule and to sign this sheet prior to the examination. This is examination venue for the practical (performance we the examination area once they complete the examining to be examined, or teachers, or other paid to do so may result in a breach of examination rules contact the venue about the examination arrangement.	fe props (for example, naked flames, Nothing is to be used in the performance r, juice, food, sand, glitter and the spraying neir school, club or achievements. If this les committee.  signed timetable is shown to the supervisor e) examination.  amination. Candidates must not have ries who are seeking feedback from the s.
School Curriculum an	d Standards Authority on 9273 6377.	
Signature	Date	·/····································
	Emergency contact for candidates: Pho	one 9273 6377

# **Appendix 2: Declaration of authenticity**

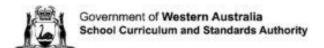


### Government of Western Australia School Curriculum and Standards Authority



### Practical (performance/portfolio/production) examination Declaration of authenticity

ATAR course:
This form must be completed by candidates enrolled to sit the examination. Failure to submit a completed Declaration of authenticity could result in a referral to the Breach of Examination Rules committee.
Candidate declaration
Name: School code:
WA Student Number
As a candidate for the practical (performance/portfolio/production) examination, I declare that:  I have completed all the work contained in this submission through the duration of the ATAR course units being examined  none of the work performed or submitted was worked upon directly by a teacher or any other person
<ul> <li>or company except those acknowledged, if appropriate, in the references or acknowledgments section or form</li> <li>none of the work in this examination was used for any other external assessment</li> </ul>
all documentation submitted is accurate.
Signature: Date:
<ol> <li>Note:</li> <li>To maintain anonymity, this signed declaration form must accompany, but <b>not</b> be attached to, the submission or where applicable for performance examinations be submitted to the supervisor at the examination venue and <b>not</b> presented to the markers.</li> <li>Teachers <b>must</b> keep a completed copy of this form on official school records.</li> </ol>
Principal and teacher declarations
This section is to be signed by the school Principal and the candidate's teacher.
<ul> <li>I declare that, to the best of my knowledge the work performed or submitted:</li> <li>has been completed by the candidate throughout the duration of the ATAR course being examined</li> <li>has been developed mainly in school time, and any work away from school was regularly monitored</li> <li>has not been worked upon directly by a teacher or any other person or company and, if applicable, work has been formally referenced or acknowledged</li> <li>has not been submitted for external assessment in any other course or program</li> <li>has been checked and meets the practical examination requirements</li> <li>is in working order, i.e. appropriate USBs, DVDs and CDs are formatted correctly.</li> </ul>
Teacher Principal
Name:
Signature:
Date:
Non-school candidates
An authorised witness needs to witness your signature and complete this section. See the following link: <a href="https://www.courts.dotag.wa.gov.au/W/witnessing">www.courts.dotag.wa.gov.au/W/witnessing</a> documents.aspx for a list of authorised witnesses.
Authorised witness
Name:
Address:
Signature: Date:



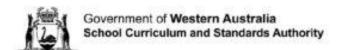


### 2018 Drama ATAR course Practical (performance) examination Script cover page – Original solo performance

Character/s:			
			« »
Summary of drama	ic action and form/s	and style/s used: (ma	vimum 60 words)
			$\overline{}$
	TOTAL COLUMN		

### Notes for candidates:

- A completed copy of this cover page is to be attached to the front of each of the two copies of your script.
- Scripts must be presented in 11 point Arial font.
- All pages in your script should be A4 size and secured by staples on the left-hand side.
- Pages must be presented in the correct order and printed single-sided.
- Your name, teacher's name, school or other identifying material must not appear on this cover page or on any page of your script.
- A completed Declaration of authenticity must be submitted to the supervisor on reporting to the examination centre. Failure to submit this document could result in referral to the Breach of Examination Rules committee.





### 2018 Drama ATAR course Practical (performance) examination Script cover page – Scripted monologue

Ch	aracter/s:					
Titl	le of published pla	y text:				<b>&gt;</b>
Na	me of playwright					-
lde	ntifying information	on such as act,	scene, editio	n, page etc:	1	
Pul	blication details o	f published play	text:		100	
•	(print source) – t (online source) –				ate or pub	acation of
Su	mmary of dramati	c action and int	erpretation of	the Scripted	i monologu	e: (maximum 60 v
Su	mmary of dramati	c action and int	erpretation of	the Scripted	i monologu	e: (maximum 60 v

- A completed copy of this cover page is to be attached to the front of each of the two copies of your script.
- · Scripts must be presented in 11 point Arial font.
- All pages in your script should be A4 size and firmly secured by staples on the left-hand side.
- Pages must be presented in the correct order and printed single-sided.
- Your name, teacher's name, school or other identifying material must not appear on this cover page or on any page of your script.
- A completed Declaration of authenticity must be submitted to the supervisor on reporting to the examination centre. Failure to submit this document could result in referral to the Breach of Examination Rules committee.



### Government of Western Australia School Curriculum and Standards Authority



# 2018 Drama ATAR course Practical (performance) examination Accepted script layout conventions for the Original solo performance

- Candidates must consistently adhere to one of the two accepted layouts for the script of their Original solo performance.
- Original solo performance scripts are to be presented on A4 paper in 11 point Arial font and be printed single sided.

### SCRIPT LAYOUT: SAMPLE ONE

Scene One Character's name in capitals (JAMES enters the space wearing a bomber jacket, jeans and wellworn sneakers. His face is dirty and manner appears agitated.) For dialogue, character names in Of course I get a flat on the day of my big job interview. capitals aligned left I could have got the flat yesterday when I had all day to kill. Nothing to do but watch daytime TV. Could have Dialogue indented changed the tyre then between ad breaks! I can't believe Micky didn't get back to me. Some mate. Stage directions in italics and in brackets (The sound of a mobile phone is heard. JAMES reaches into his aligned left pocket and answers.) Stage directions JAMES: Hello? (listens) Micky! Thanks for getting back to me. in dialogue bracketed Yeah, I do need a hand. Or did. An hour ago! and in italics

### SCRIPT LAYOUT: SAMPLE TWO

Scene One	Character's name	
JAMES enters the space wearing a bomber jacket, jeans and well-	in capitals	
worn sneakers. His face is dirty and manner appears agitated.	For dialogue,	
JAMES:	character names in capitals, aligned centre	
Of course I get a flat on the day of my big job interview. I could have got the flat yesterday when I had all day to kill. Nothing to do but watch daytime TV. Could have changed the tyre then between ad breaks!	Dialogue indented	
I can't believe Micky didn't get back to me. Some mate.	Stage directions not in	
The sound of a mobile phone is heard. JAMES reaches into his	brackets, aligned left	
pocket and answers.	Stage directions	
JAMES: Hello? (listens) Micky! Thanks for getting back to me. Yeah, I do need a hand. Or did. An hour ago!	in dialogue bracketed	