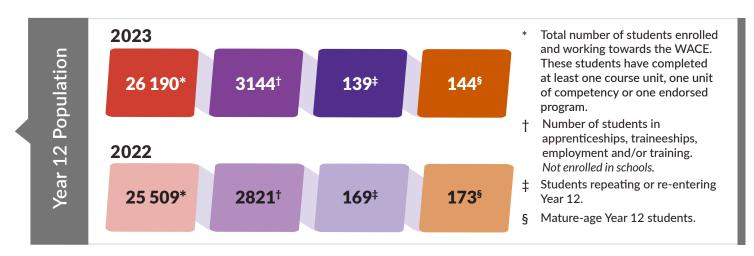
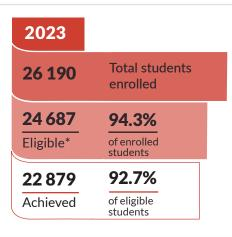
Year 12 Student Achievement Data Highlights 2023



WACE Achievement



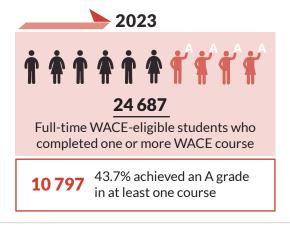
2022
25 509 Total students enrolled

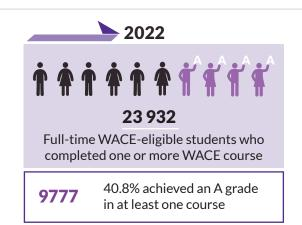
23 932 93.8%
Eligible* of enrolled students

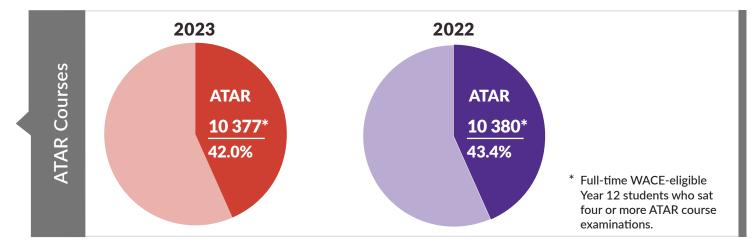
21 850 91.3%
Achieved of eligible students

These full-time students have completed at least eight course units, or equivalent, in Year 12 and are eligible to achieve a WACE.

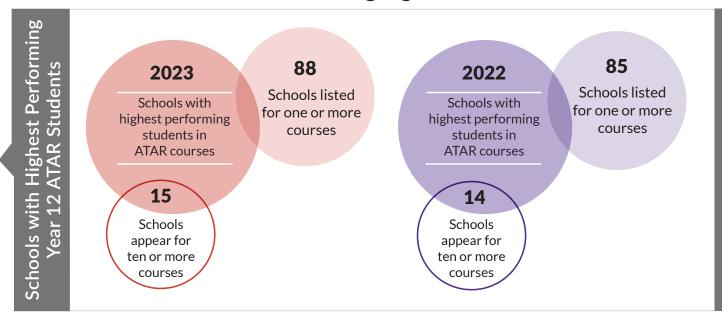
WACE Courses





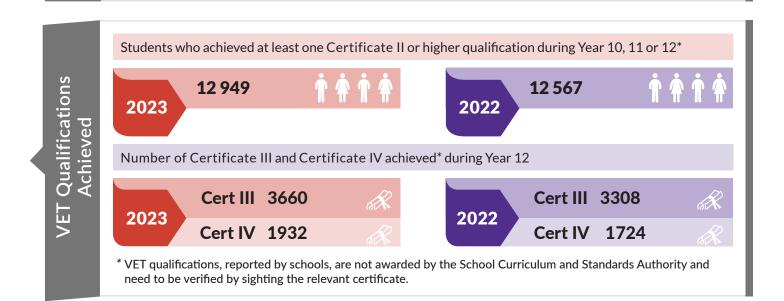


Year 12 Student Achievement Data Highlights 2023



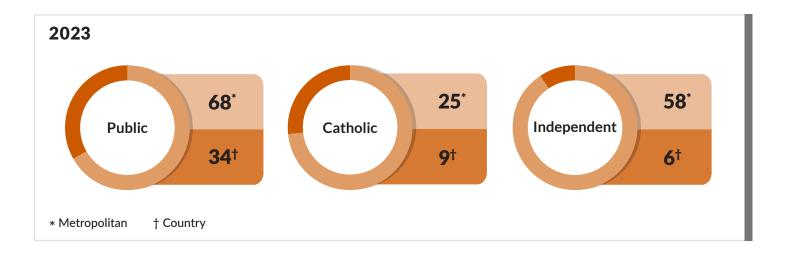
Literacy and Numeracy Standards Demonstrated

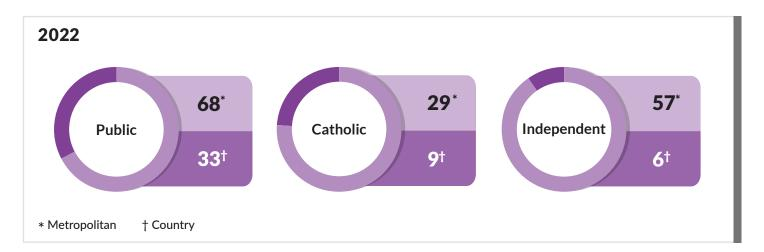
2023 2022 24 687 Full-time WACE-eligible students 23 932 Full-time WACE-eligible students Data for prequalification through Year 9 Numeracy, reading and writing 8715 standards through prequalification NAPLAN is unavailable due to the 36.4% through Year 9 NAPLAN cancellation of 2020 NAPLAN 22 551 23 411 Numeracy, reading and writing Numeracy, reading and writing standards by the end of Year 12 standards by the end of Year 12 94.8% 94.2% 23871 24 158 24 063 23 085 23 350 23 242 96.5% 97.5% 97.1% 96.7% 97.9% 97.6% Writing Numeracy Numeracy Writing Reading Reading standard standard standard standard standard standard



Year 12 Student Achievement Data Highlights 2023

The following graphs show the number of schools for each school system/sector and metropolitan and country region which had an enrolment of 20 or more full-time WACE-eligible Year 12 students.







Note: Cyril Jackson Senior Campus, North Lake Senior Campus, offshore international schools, School of Isolated and Distance Education and primary schools are not included in the graphs above.