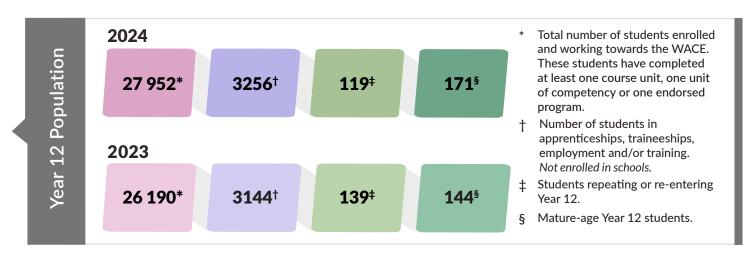
## **Year 12 Student Achievement Data Highlights 2024**



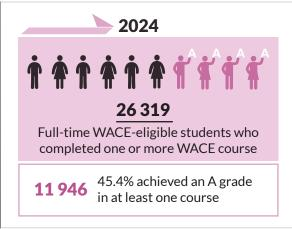
2024 **WACE Achievement** 27 952 26319 Eligible\* 24321 Achieved

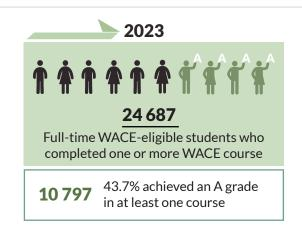
**Total students** enrolled 94.2% of enrolled students 92.4% of eligible students

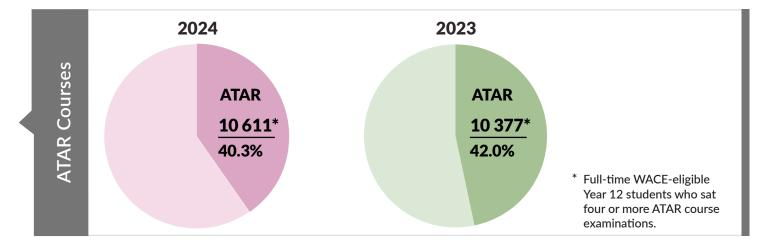
2023 **Total students** 26 190 enrolled 24 687 94.3% of enrolled Eligible\* students 92.7% 22879 of eligible Achieved students

These full-time students have completed at least eight course units, or equivalent, in Year 12 and are eligible to achieve a WACE.

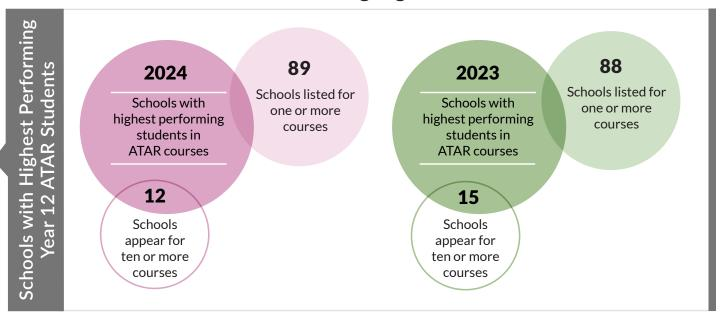
**WACE** Courses







## **Year 12 Student Achievement Data Highlights 2024**

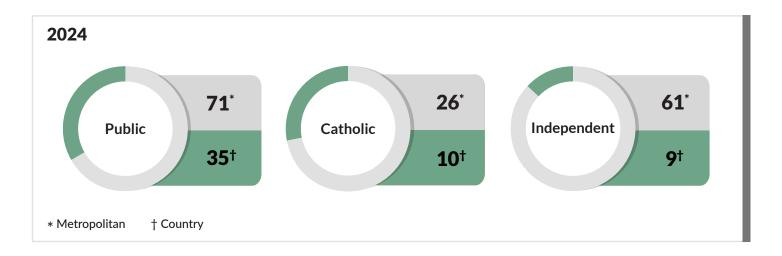


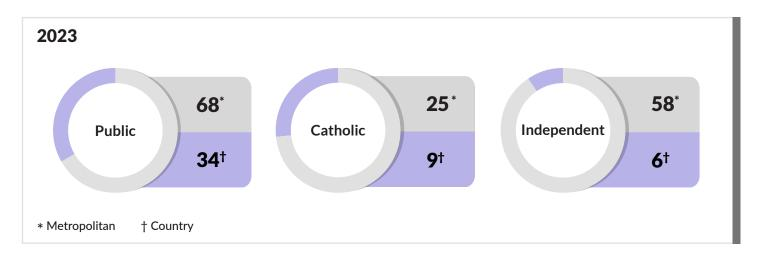
Literacy and Numeracy Standards 2024 2023 26 319 Full-time WACE-eligible students 24 687 Full-time WACE-eligible students Data for prequalification through Year 9 **Demonstrated** 9597 Numeracy, reading and writing NAPLAN is unavailable due to the cancellation standards through prequalification 36.5% of 2020 NAPLAN 24 858 Numeracy, reading and writing 23 411 Numeracy, reading and writing 94.4% standards by the end of Year 12 standards by the end of Year 12 94.8% 25 342 25 788 25 588 23871 24 158 24 063 96.7% 97.9% 97.5% 96.3% 98.0% 97.2% Numeracy Writing Numeracy Writing Reading Reading standard standard standard standard standard standard

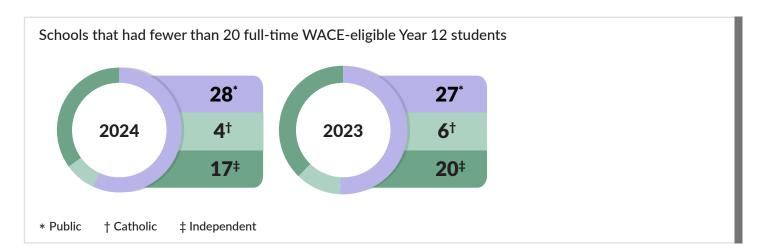


## **Year 12 Student Achievement Data Highlights 2024**

The following graphs show the number of schools for each school system/sector and metropolitan and country region which had an enrolment of 20 or more full-time WACE-eligible Year 12 students.







Note: Canning College, Cyril Jackson Senior Campus, North Lake Senior Campus, Schools of Isolated and Distance Education, offshore international schools, and primary schools are omitted.