



ATAR course examination, 2021

PHYSICAL EDUCATION STUDIES

Practical (performance) examination Australian football

Time allowed

Preparation: 30 minutes

Examination: 75 minutes (30 minute performance)

Materials required

To be provided at the venue

Non-personal equipment required for Australian football

To be provided by the candidate

Enclosed shoes or boots

Structure of the examination

The Physical Education Studies ATAR course examination consists of a written component and a practical (performance) component.

Criteria for marking the practical (performance) examination

Criteria	Marks available	Percentage of practical examination
Skills performance	30	50
Conditioned performance	20	50
	Total	100

Instructions to candidates

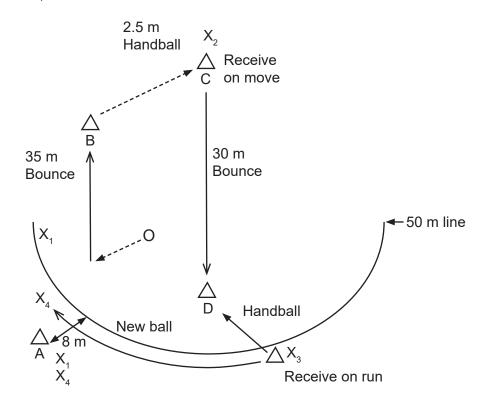
- 1. You are required to wear clothing and personal playing and safety equipment that is approved for competition by the sport's governing body.
- 2. Clothing must not identify you, your school, club or achievements, and it is requested that you wear black, navy or a white shirt for the examination.
- 3. You are required to report to a supervisor to register for the practical examination 40 minutes before your scheduled examination time.
- 4. Once your attendance has been recorded you will be given a coloured, numbered bib to wear for the examination and you will be directed to a supervised warm-up area.
- 5. Just prior to the scheduled examination time you will be escorted from the warm-up area to the examination area.
- 6. You must follow the requirements for this examination published in the *Physical Education Studies ATAR course Practical (performance) examination requirements 2021* document.

SECTION ONE – Skills Performance

1. Skills set (30 marks)

Skill 1	Skill 2	Skill 3	Skill 4	Skill 5
Bounce	Handball	Overhead mark	Running drop punt	Picking up the ball

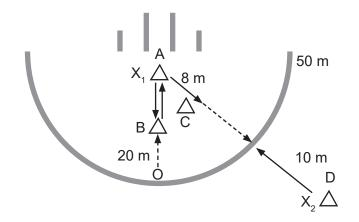
Drill #1: Bounce, Handball



Drill description:

- 1. The feeder O rolls the ball to player X₁ using a flat roll. The ball should be rolled at medium intensity.
- 2. Player X_1 starts at marker A, moves forward and picks up the moving ball and runs towards marker B where he handballs to player X_2 .
- 3. Player X_2 starts at marker C and runs forward to receive handball from player X_1 . Player X_2 then runs, bouncing the ball, toward marker D.
- 4. Player X_2 handballs to player X_3 who runs around and behind player X_4 .

Drill #2: Overhead mark, Running drop punt

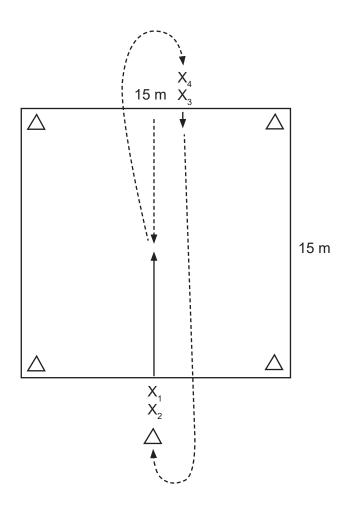


Key:
X = player
O = feeder
______ = marker
______ = player movement
------ = ball movement

Drill description:

- 1. Player X₁ starts at marker A.
- 2. The feeder O kicks the ball to player X₁ who moves forward to take an overhead mark at marker B.
- 3. Player X_1 pushes back 5 m towards marker A then plays on and runs forward on a 45° disposing the ball at marker C.
- 4. Player X₂ starts at marker D 10 m outside the 50 m line.
- 5. Player X_2 moves forward making a lead towards player X_1 to link with movements after the overhead mark has taken place.
- 6. Player X_1 kicks a running drop punt to player X_2 .

Drill #3: Picking up the ball



Drill description:

- 1. Player X_3 rolls the ball to player X_1 using a flat roll. The ball should be rolled at medium intensity.
- 2. Player X₁ moves forward and picks up the moving ball. Player X₃ provides passive defensive pressure.
- 3. Player X_1 handballs the ball to player X_4 who will recommence the drill by rolling the ball to player X_2 .
- 4. Player X_3 and player X_1 follow through to line up at opposite ends once completed.

SECTION TWO – Conditioned Performance

(20 marks)

SCENARIO PLANNING	
DEFINE PLAYING AREA OR BOUNDARIES	50 metre arc
SPECIFY NUMBER OF PLAYERS	8 (can be done with 6)
SPECIFY TACTICAL PROBLEM(S) TO BE SOLVED	Creating and defending a scoring shot.
SPECIFY ROLES OR GOALS OF PLAYER(S)	Feeder kicks the ball in. Four players (offence) try to score a goal. Other four players defend to get the ball out of the 50 metre arc (defence). Ball must pass through 3 possessions before shot on goal.
SPECIFY OPTIONS, RULES AND/OR RESTRICTIONS	Change offence and defence after 5 minutes.

This document – apart from any third party copyright material contained in it – may be freely copied, or communicated on an intranet, for non-commercial purposes in educational institutions, provided that it is not changed and that the School Curriculum and Standards Authority is acknowledged as the copyright owner, and that the Authority's moral rights are not infringed. Copying or communication for any other purpose can be done only within the terms of the Copyright Act 1968 or with prior written permission of the School Curriculum and Standards Authority. Copying or communication of any third party copyright material can be done only within the terms of the Copyright Act 1968 or with permission of the copyright owners. Any content in this document that has been derived from the Australian Curriculum may be used under the terms of the Creative Commons Attribution 4.0 International (CC BY) licence. An Acknowledgements variation document is available on the Authority website.

> Published by the School Curriculum and Standards Authority of Western Australia 303 Sevenoaks Street CANNINGTON WA 6107